



Let's spell!

Skills

Level: A1.1

Chapter 1: Hi, how are you?



-> Learn the alphabet in English and practise spelling basic words

-> Learn when to use the articles a and an





Now I know my **ABC**...









ABCDE

a b c d e

apple, book, cat, desk, ear



www.belleducation.net

FGHIJ

fghij

friend, girl, house, internet, juice



www.belleducation.net

KLMNO

k l m n o

kitchen, light, mother, nurse, office



PQRST

pqrst

pen, question, rain, singer, time



UVWXYZ

UVWXYZ

umbrella, vegetable, window, x-ray, you, zebra







A is for apple.





Z is for zebra.







A to Z



C is for cat.





R is for rain.





S is for sofa.






U is for **u**mbrella.







Find four words








What is the first letter of the word?





clock










car

www.belleducation.net





Think of a word beginning with...









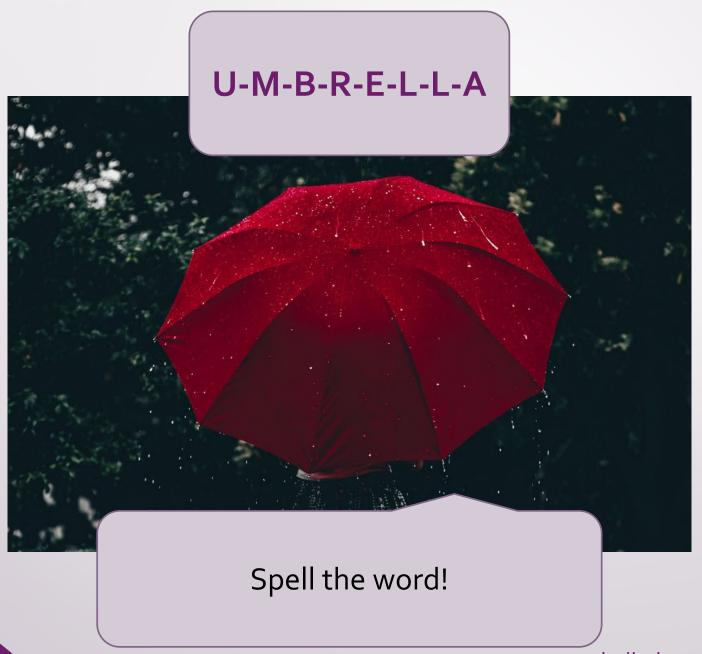




















It is **an** ice-cream.







Indefinite articles

- -Use **a** or **an** with singular nouns.
- -Use an with words beginning with a vowel (a, e, i, o, u). Use a with words beginning with all other letters.

a pple	an a pple
e raser	an e raser
ice-cream	an i ce-cream
o live	an o live
u mbrella	an umbrella







These are exceptions to the rule:





A or an?





Α







C

D

www.belleducation.net

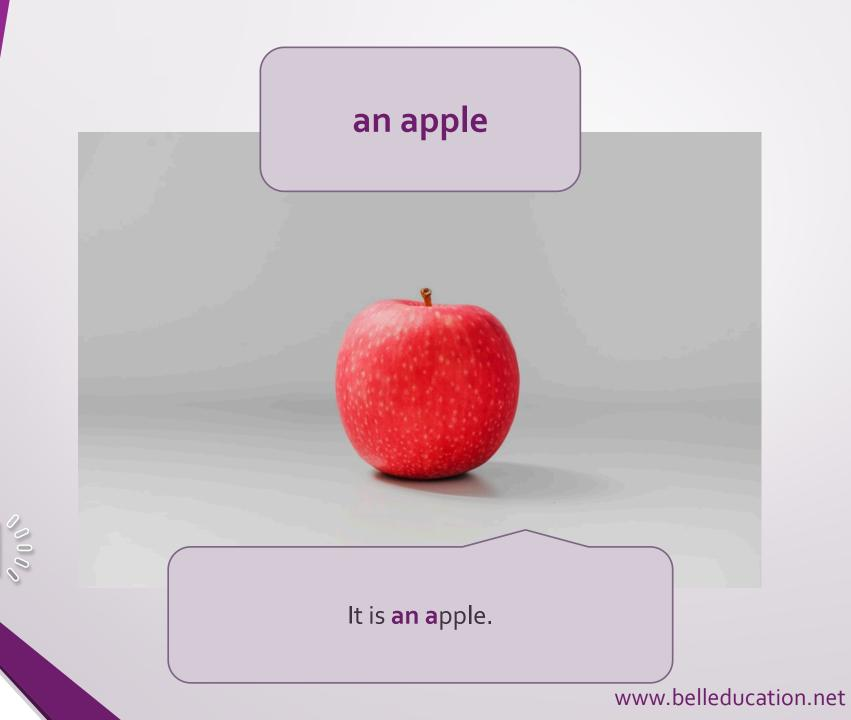


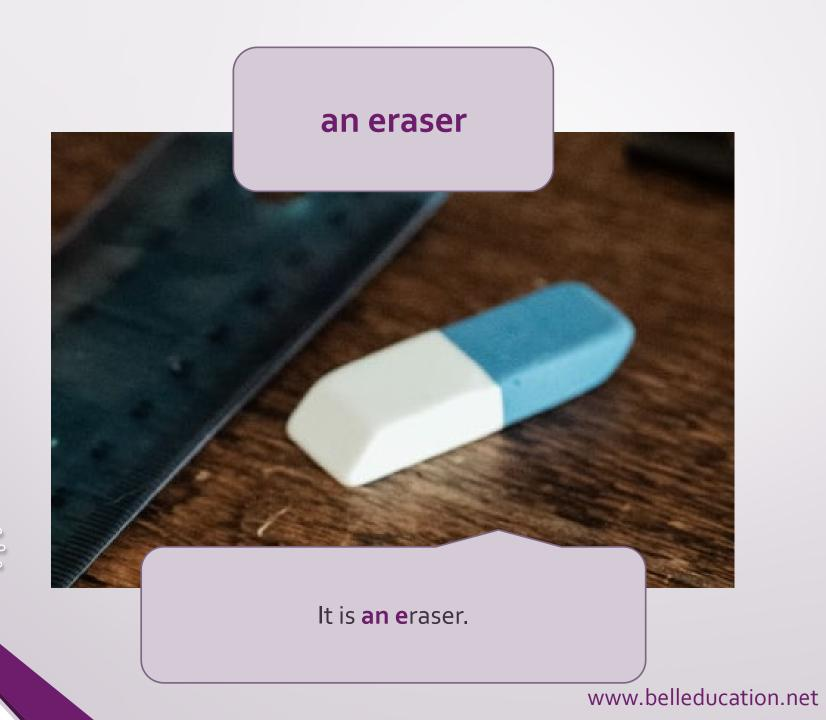
vowels

aeiou

Use an with nouns beginning with a vowel.







an ice-cream






It is **an i**ce-cream.



Vowels and consonants







It is a cucumber.







Vowels and consonants



It is **an o**range.





It is a clock.





It is **an u**mbrella.





It is a computer.







a	an	egg	potato
		onion	cucumber
		tomato	orange
		apple	carrot





Choose the correct article

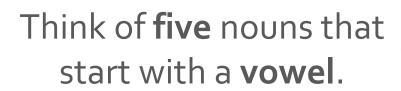
Hi! My name is Sarah. I am _____ student. I live in _____ big city and go to _____ university.

Every day I eat _____ apple and ____ sandwich for lunch. When I finish university, I want to be _____ engineer.



a an an a










Write a list

Write a list of nouns you know. Use "a" or "an" before each one.







Practise spelling and find the words

ACROSS

1. a cu_ _ mb_r

2. ___ z__b_a

3. an _ _g

4. ____ u__ver__ty

DOWN

1. ___ h__r

2. a b_ dr_ _m

3. ____ U_S_

4. ___ um__e_a

a	f	g	W	q	b	Ī	е	а	I	j	S	X
k	а	С	U	С	U	m	b	е	r	d	W	У
	0	h	d	f	S	а	b	h	t	а	f	n
a	k	j	а	b	f	n	r	q	а	W	e	m
b	q	X	n	Z	а	U	f	g	n	b	٧	p
е	W	n	U	g	f	m	r	t	h	g	h	b
d	k	n	r	t	g	b	٧	С	0	X	Z	а
r	У	t	S	f	р	r	е	b	U	n	٧	С
0	r	t	е	h	У	е	n	m	r	W	p	d
0	а	n	е	g	g	1	У	g	е	h	٧	X
m	j	h	f	r	V	1	n	b	j	S	t	У
S	g	m	d	k	t	а	Z	е	b	r	а	i
q	а	U	n	i	٧	е	r	S	i	t	У	n



Spell and guess

Choose a word and spell it.
Your classmate/teacher have to guess the word as soon as possible.










Reflect on the goals

Go back to the second slide of the lesson and check if you have achieved all the goals of the lesson.








Reflect on this lesson

Think about everything you have seen in this lesson. What were the most difficult activities or words? The easiest?



If you have time, go over the most difficult slides again.







Answer key

```
Exercise p. 12
apple, zebra, cat, internet
Exercise p. 13
c, b, d, c
Exercise p. 23
A: a – B: an – C: an – D: a
Exercise p. 30
a: potato, cucumber, tomato, carrot an: egg, onion, orange, apple
Exercise p. 31
an: egg, onion, orange, apple
Exercise p. 31
an: egg, onion, orange, apple
```

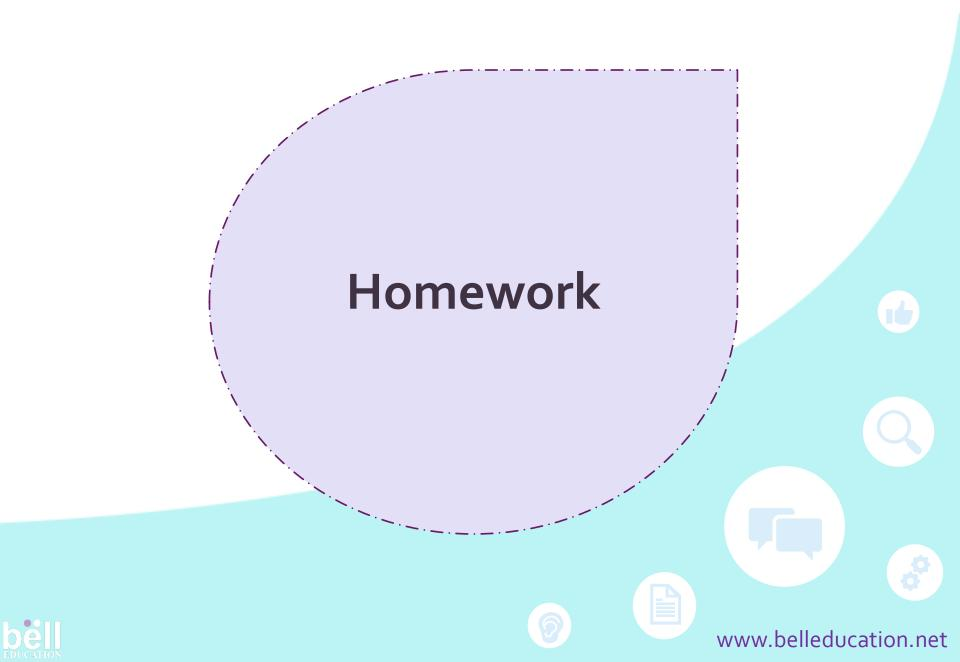




Answer key: p. 34 word search

	а	С	U	С	U	m	b	е	r			
						а						
a			а			n			а			
b			n			U			n			
е			U			m			h			
d			r			b			0			
r			S			r			U			
0			е			е			r			
0	а	n	е	g	g	1						
m						1						
						а	Z	е	b	r	а	
	а	U	n	i	V	е	r	S	i	t	У	







Fill in the gaps

1. It is	cat.	
2. ľm	teacher.	
3. lt's	umbrella.	
4. lt's	apple.	
5. He's	student.	
6. lt's	orange.	
7. lt's	elephant.	
8. He's	doctor.	
9. She's	accountant.	

a an a an a an a an

an



Vocabulary lists

Check the first five words of the lesson.

Sort them into two lists.

Give your lists a name.

List 1:	List 2:





My favourite words

Choose five words or phrases from the lesson and write them down in your list of *My favourite words*.


	1		
		M _{y favourit} words	e
			-
Word or	ne		
Word tw	/0		
Word th	ree		





Make flashcards

Make flashcards out of paper and copy down four words or phrases from this lesson that are hard for you.









Homework answer key

Exercise p.41

